BUILDING LIFECYCLE REPORT

PROPOSED DEVELOPMENT:
TACK SANDYFORD SHD,
RAVENS ROCK ROAD AND
CARMANHALL ROAD,
SANDYFORD, DUBLIN 18

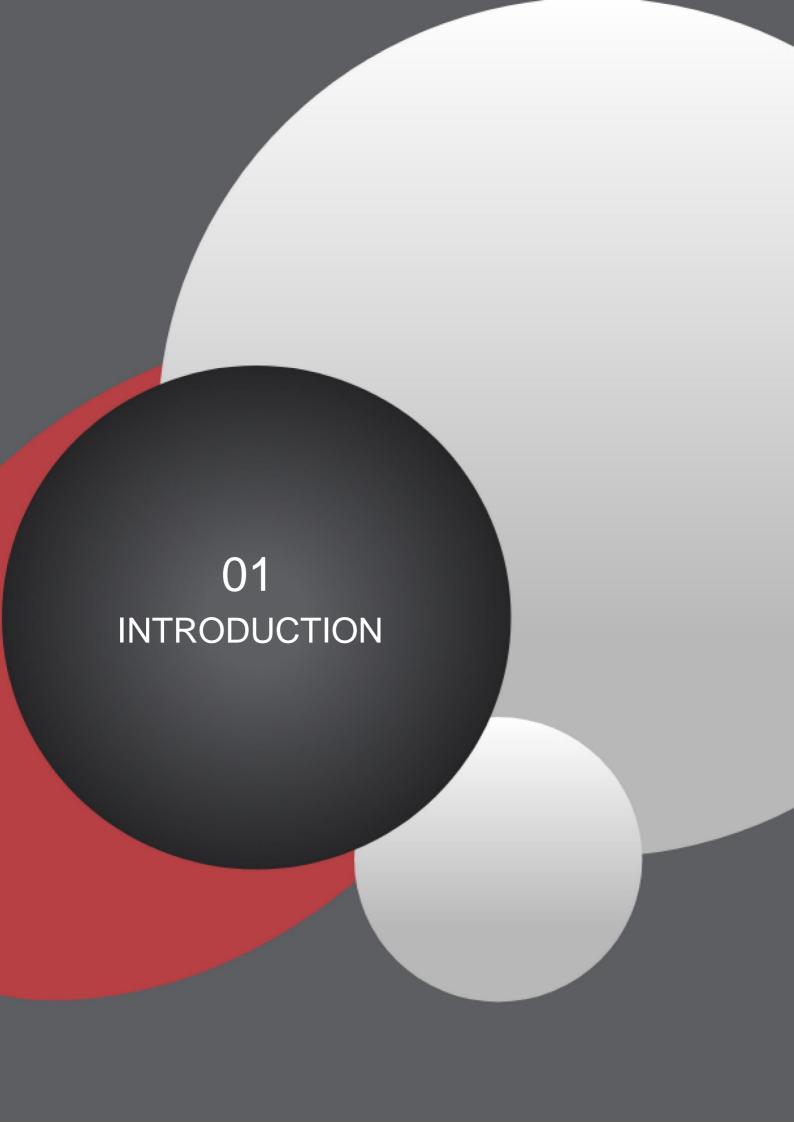
LIMITED





TABLE OF CONTENTS

1.0	INTRODUCTION	4
2.0	DESCRIPTION OF DEVELOPMENT	6
3.0	EXECUTIVE SUMMARY – BUILDING LIFE CYCLE REPORT	8
4.0	EXTERNAL BUILDING FABRIC SCHEDULE	10
4.1	Roofing	10
4.2	Rainwater Drainage	12
4.3	External Walls	12
4.4	External Windows & Doors	13
4.5	Balconies	14
5.0	INTERNAL BUILDING FABRIC SCHEDULE	16
5.1	Floors	16
5.2	Walls	18
5.3	Ceilings	19
5.4	Internal Handrails & Balustrades	20
5.5	Carpentry & Joinery	20
6.0	BUILDING SERVICES	23
6.1	Mechanical Systems	23
6.2	Electrical / Protective Services	25
7.0	CONCLUSION & CONTACT DETAILS	30
	DOCUMENT CONTROL SHEET	31



1.0 INTRODUCTION

Aramark Property were instructed by Sandyford Environmental Construction Limited to provide a Building Lifecycle Report for their proposed strategic housing development consisting of 207 Build to Rent residential apartment units within 3 no. apartment blocks at a site of c 0.7 ha at junction of Ravens Rock Road and Carmanhall Road, Sandyford, Dublin 18.

The purpose of this report is to provide an initial assessment of long-term running and maintenance costs as they would apply on a per residential unit basis at the time of application, as well as demonstrating what measures have been specifically considered to effectively manage and reduce costs for the benefit of the residents. This is achieved by producing a Building Lifecycle Report.

This Building Lifecycle Report has been developed on foot of the revised guidelines for Sustainable Urban Housing: Design Standards for New Apartments - Guidelines for Planning Authorities issued under Section 28 of the Planning and Development Act 2000 (as amended) December 2020. Within these guidelines, current guidance is being provided on residential schemes.

Section 6.13 of the Apartments and the Development Management Process guidelines for Sustainable Urban Housing: Design Standards for New Apartments (December 2020) requires that:

"planning applications for apartment development shall include a building lifecycle report which in turn includes an assessment of long-term running and maintenance costs as they would apply on a per residential unit basis at the time of application, as well as demonstrating what measures have been specifically considered by the proposer to effectively manage and reduce costs for the benefit of residents."



2.0 DESCRIPTION OF DEVELOPMENT

Sandyford Environmental Construction Limited, intend to apply to An Bord Pleanála for planning permission for a strategic housing development at this site of c 0.7 ha at junction of Ravens Rock Road and Carmanhall Road, Sandyford, Dublin 18.

The proposed development consists of 207 Build to Rent residential apartment units within 3 no. apartment blocks and as follows:

- o 48 No. Studio
- o 103 No. 1 bed
- o 55 No. 2 bed
- 1 No. 3 bed
- All residential units provided with private balconies/terraces to the north/south/east and west elevations.
- Crèche 306 sqm
- Residential amenity spaces 415 sqm
- Height ranging from 6 to 10 storeys (over basement)
- A public pocket park on the corner of Carmanhall Road and Ravens Rock Road and landscaped communal space in the central courtyard
- Provision of a new vehicular entrance from Ravens Rock Road and egress to Carmanhall Road
- Provision of pedestrian and cycle connections
- Demolition of two light industry/office structures (total 1,613.49 sqm)
- 79 parking spaces and 288 cycle spaces at ground floor/under croft and basement car park levels
- Plant and telecoms mitigation infrastructure at roof level

The development also includes 2 no. ESB substations, lighting, plant, storage, site drainage works, and all ancillary site development works above and below ground





3.0 EXECUTIVE SUMMARY – BUILDING LIFE CYCLE REPORT

Measures to effectively manage and reduce costs for the benefit of residents

The following document reviews the outline specification set out for the proposed strategic housing development consisting of 207 Build to Rent residential apartment units within 3 no. apartment blocks at a site of c 0.7 ha at junction of Ravens Rock Road and Carmanhall Road, Sandyford, Dublin 18 and explores the practical implementation of the design and material principles which has informed design of building roofs, façades, internal layouts and detailing of the proposed development.

Building materials proposed for use on elevations and in the public realm achieve a durable standard of quality that will not need regular fabric replacement or maintenance outside general day to day care. The choice of high quality and long-lasting materials, as well as both soft and hardscape in the public, semi-public and private realm will contribute to lower maintenance costs for future residents and occupiers.

Please note that detailed specifications of building fabric and services have not been provided at this stage. This report reflects the outline material descriptions contained within McCauley Daye O'Connell Architects' planning drawings received.

For any elements where information was not available, typical examples have been provided of building materials and services used for schemes of this nature and their associated lifespans and maintenance requirements. All information is therefore indicative subject to further information at detailed design stage.

As the building design develops this document will be updated and a schedule will be generated from the items below detailing maintenance and replacement costs over the lifespan of the materials and development constituent parts in a summary document. This will enable a robust schedule of building component repair and replacement costs which will be available to the property management company so that running, and maintenance costs of the development are kept within the agreed Annual operational budget, this will take the form of a Planned Preventative Maintenance Schedule (PPM)* at operational commencement of the development.

*PPM under separate instruction



4.0 EXTERNAL BUILDING FABRIC SCHEDULE

4.1 Roofing

4.1.1 Green Roofs (Manufacturer / Supplier TBC)

Location	All flat roof areas (maintenance access only)
Description	Sedum/Extensive green roof system to engineer's specification.
Lifecycle	Average lifecycle of 35 years on most green roofs. As used across the industry nationally and in the UK, long lifecycle typically achieved by robust detailing to adjoining roof elements, regular inspection and maintenance regime to ensure the upkeep of roofing product / materials.
Required	Quarterly maintenance visits to include inspection of drainage layer and
maintenance	outlets and removal of any blockages to prevent ponding. Inspection of vegetation layer for fungus and decay. Carry out weeding as necessary. No irrigation necessary with sedum blankets.
Year	Quarterly
	-
Priority	Medium
Selection process	A green roof will add to the character of the overall scheme, as well as providing attenuation to storm water run-off and less burden on rainwater goods, increased thermal and sound insulation to the building and increased biodiversity. Natural soft finishes can provide visual amenity for residents where roof areas are visible or accessible from within areas of the scheme. Sedum roofs are a popular and varied choice for green roofs requiring minimal maintenance.
Reference	McCauley Daye O'Connell Architects' planning drawings & Design Statement.

4.1.2 Roof (Manufacturer / Supplier TBC)

Location	Selected Flat Roof Areas (maintenance access only)
Description	 Single layer membrane roof system to engineer's specification. Selected membrane and brick cappings.
Lifecycle	Average lifecycle of 15-25 years on most membrane roofs. Lifecycle will be extended with robust proven detailing to adjoining roof elements and appropriate and regular maintenance of the roof materials.
Required maintenance	Half-yearly maintenance visits to include inspection of membrane material for puncture / cracks on sheeting; seams and flashing details; around drainage and ventilation outlets and removal of any vegetation/moss blockages to prevent ponding.
Year	Half-Yearly / Annual
Priority	Medium
Selection process	A membrane roof with appropriate built up system will provide durability, lacks water permeability and easily maintain without shutting down building operations during application.
Reference	McCauley Daye O'Connell Architects' drawings & design statement.

4.1.3 Fall Arrest System for Roof Maintenance Access (Manufacturer / Supplier TBC)

	-
Location	Flat roof areas to all blocks (maintenance access only)
Description	 Fall Protection System on approved anchorage device. Installation in accordance with BS 7883:2019 (Anchor System designed to protect people working at height) by the system manufacturer or a contractor approved by the system manufacturer.
Lifecycle	25-30 years dependent on quality of materials. Generally, steel finishes to skyward facing elements can be expected to maintain this life expectancy. As used across the industry nationally and the UK, long lifecycle is typically achieved by regular inspection and maintenance regime to ensure the upkeep of materials.
Required maintenance	Check and reset tension on the line as per manufacturer's specifications. Check all hardware components for wear (shackles, eye bolts, turn buckles). Check elements for signs of wear and/or weathering. Lubricate all moving parts. Check for structural damage or modifications.
Year	Annually
Priority	High
Selection process	Fall protection systems are a standard life safety system, provided for safe maintenance of roofs and balconies where there is not adequate parapet protection. Fall protection systems must comply with relevant quality standards.
Reference	N/A

4.1.4 Roof Cowls (Manufacturer / Supplier TBC)

Location	Selected Flat Roof Areas
Description	Roof Cowl System to be supplied with weather apron for flat roofs.
Lifecycle	25-35 years. As used across the industry nationally and the UK, typically longer lifecycle is achieved by regular inspection and maintenance regime to ensure the upkeep of materials.
Required maintenance	Check fixings annually, inspect for onset of leading-edge corrosion if epoxy powder coat finish and treat.
Year	Annually
Priority	Low
Selection process	Standard fitting for roof termination of mechanical ventilation system.
Reference	N/A

4.1.5 Flashings (Manufacturer / Supplier TBC)

Location	All flashing locations
Description	Lead to be used for all flashing and counter flashings.
Lifecycle	Typical life expectancy of 70 years recorded for lead flashings. Recessed joint sealing will require regular inspections. Longer lifecycle achieved by regular inspection and maintenance regime to ensure the upkeep of materials.
Required maintenance	Check joint fixings for lead flashing, ground survey annually and close- up inspection every 5 years. Re-secure as necessary.
Year	Ground level inspection annually and close-up inspection every 5 years



Priority	Medium
Selection process	Lead has longest life expectancy of comparable materials such as copper (60 years) and zinc (50 years). Provided appropriate safety precautions are taken, lead is the recommended choice for large residential, commercial or industrial builds. Lead is easily formed into the required shapes for effective weathering of building junctions according to standard Lead Sheet Association details.
Reference	N/A

4.2 Rainwater Drainage (Manufacturer / Supplier TBC)

Location	All buildings
Description	 Rainwater outlets: Suitable for specified roof membranes Pipework: Mixture of zinc/aluminium/uPVC downpipes Below ground drainage: To Engineers' design and specification Disposal: To surface water drainage to Engineers' design Controls: To Engineers' design and specification Accessories: allow for outlet gradings, spigots, downspout nozzle, hopper heads, balcony and main roof outlets
Lifecycle Required maintenance	Metal gutters and downpipes have an expected life expectancy of 40 years in rural and suburban conditions (25 years in industrial and marine conditions), this is comparable to cast iron of 50 years and plastic, less so at 30 years. As used across the industry nationally and the UK, typically longer lifecycle is achieved by regular inspection and maintenance regime to ensure the upkeep of materials. As with roofing systems routine inspection is key to preserving the lifecycle of rainwater systems. Regular cleaning and rainwater heads and gutters, checking joints and fixings and regularly cleaning polyester coated surfaces (no caustic or abrasive materials).
Year	Annually, cleaning bi-annually
Priority	High
Selection process	As above, metal fittings compare well against cast iron (in terms of cost) and plastic (in terms of lifespan and aesthetic).
Reference	N/A

4.3 External Walls

4.3.1 Brick

Location	Façades
Description	Contrasting light and dark tone brickwork.
Lifecycle	Selected colour bricks have a high embodied energy, they are an extremely durable material. Brickwork in this application is expected to have a lifespan of 50-80 years. The mortar pointing however has a shorter lifespan of 25-50 years. Longer lifecycle achieved by regular inspection and maintenance regime.
Required maintenance	In general, given their durability, brickwork finishes require little maintenance. Most maintenance is preventative: checking for hairline cracks, deterioration of mortar, plant growth on walls, or other factors that could signal problems or lead to eventual damage.
Year	Annual
Priority	Low



Selection	Aesthetic, lightweight, cost-efficient and low maintenance cladding
process	option, indistinguishable from traditional brick construction.
Reference	McCauley Daye O'Connell Architects' drawings & design statement.

4.3.2 Metal

Location	Façades
Description	 PPC aluminium framed curtain walling system to select finish. Feature metal structure.
	PPC aluminium wall cladding at Penthouse Level.
Lifecycle	Lifespan expectancy generally in excess of 40 years. As used across the industry nationally and the UK, typically longer lifecycle is achieved by regular inspection and maintenance regime to ensure the upkeep of materials.
Required maintenance	Selected cladding requires little maintenance and is resistant to corrosion. It can contribute to lower ongoing maintenance costs in comparison to exposed porous materials which may be liable to faster deterioration. Long term cleaning requirements should be taken into consideration.
Year	Inspection annually; cleaning 5 yearly
Priority	Low
Selection process	Selected cladding protects the building's structure from rainwater and weathering. Metal cladding systems are also chosen for their aesthetic impact, durability and weathering properties.
Reference	McCauley Daye O'Connell Architects' drawings & design statement.

4.4 External Windows & Doors

Location	Façades
Description	 Selected coloured aluminium powder coated window and door frames. All units to be double glazed with thermally broken frames.
	 All opening sections in windows to be fitted with suitable restrictors. Include for all necessary ironmongery; include for all pointing and mastic sealant as necessary; fixed using stainless steel metal straps screwed to masonry reveals; include for all bends, drips, flashings, thermal breaks etc.
Lifecycle	Aluminium has a typical lifespan of 45-60 years in comparison to uPVC which has a typical lifespan of 30-40 years. Timber windows have a typical lifespan of 35-50 years, aluminium cladding can extend this lifespan by 10-15 years. As used nationwide and in the UK, typically longer lifecycle is achieved by regular inspection and maintenance regime to ensure the upkeep of materials.
Required maintenance	Check surface of windows and doors regularly so that damage can be detected. Vertical mouldings can become worn and require more maintenance than other surface areas. Lubricate at least once a year. Ensure regular cleaning regime. Check for condensation on frame from window and ensure ventilation.
Year	Annual
Priority	Medium
Selection	Aluminium is durable and low maintenance with an average lifespan of



process	45-60 years, exceeding uPVC (30-40 years). Alu-clad timber windows compare favorably when compared to the above, extending timber windows typical lifespan of 35-50 years by 10-15 years.
Reference	McCauley Daye O'Connell Architects' drawings & design statement.

4.5 Balconies

4.5.1 Structure

4.5.1 Structure	
Location	Apartment Blocks Façades
Description	 Concrete balcony system to engineer's detail, or Powder-coated steel frame balcony system to engineer's detail Thermally broken farrat plate connections to main structure of building.
Lifecycle	 Metal structure has a typical life expectancy of 70 years dependent on maintenance of components. Precast concrete structures have a high embodied energy; however, it is an extremely durable material. Concrete frame has a typical life expectancy of 80 years.
	As used across the industry nationally and the UK, longer lifecycle is achieved by regular inspection and maintenance regime to ensure the upkeep of materials.
Required maintenance	Relatively low maintenance required. Check balcony system as per manufacturer's specifications. Check all hardware components for wear. Check elements for signs of wear and/or weathering. Check for structural damage or modifications.
Year	Annual
Priority	High
Selection process	Engineered detail; designed for strength and safety.
Reference	N/A

4.5.2 Balustrades and Handrails

Location	Balconies
Description	Approved toughened safety glass and steel including fixings complete with metal handrails in accordance with manufacturer's details.
	Fixings in accordance with manufacturer's details.
Lifecycle	Generally metal items have a lifespan of 25-45 years. Longer lifecycle is achieved by regular inspection and maintenance regime to ensure the upkeep of materials.
Required maintenance	Annual visual inspection of connection pieces for impact damage or alterations.
Year	Annual
Priority	High
Selection process	Metal option will have a longer lifespan and require less maintenance than timber options (10-20 years).
Reference	N/A





5.0 INTERNAL BUILDING FABRIC SCHEDULE

5.1 Floors

5.1.1 Common Areas

Location	Apartment Blocks Entrance lobbies / Common corridors
Description	Selected anti-slip porcelain or ceramic floor tile complete with inset matwell.
	Selected loop pile carpet tiles.
Lifecycle	 Lifespan expectation of 20-25 years in heavy wear areas, likely requirement to replace for modernisation within this period also. 10-15 year lifespan for carpet. Likely requirement to replace for
	modernisation within this period also.
Required	Visual inspection with regular cleaning, intermittent replacement of
maintenance	chipped / loose tiles
Year	Annual for floor tiles.
	Quarterly inspection and cleaning of carpets as necessary
Priority	Low
Selection	Durable, low maintenance floor finish. Slip rating required at entrance
process	lobby, few materials provide this and are as hard wearing. Using carpet allows flexibility to alter and change as fashions alter and change providing enhanced flexibility.
Reference	N/A

Location	Stairwells, landings / half landings
Description	Selected carpet covering. Approved anodised aluminium nosings to
	stairs.
Lifecycle	 10-15 year lifespan for carpet. Likely requirement to replace for modernisation within this period also.
	20-year lifespan for aluminium nosings.
Required	Visual inspection with regular cleaning.
maintenance	
Year	Quarterly inspection and cleaning as necessary.
Priority	Low
Selection	Using carpet allows flexibility to alter and change as fashions alter and
process	change providing enhanced flexibility.
Reference	N/A

Location	Lift Lobbies
Description	Carpet/vinyl and porcelain tiles to match adjacent apartment common lobbies.
l ifa avrala	
Lifecycle	 Lifespan expectation of 20-30 years in heavy wear areas, likely requirement to replace for modernisation within this period also.
	 10-15 year lifespan for carpet. Likely requirement to replace for modernisation within this period also.
Required	Visual inspection with regular cleaning, intermittent replacement of
maintenance	chipped / loose tiles.
Year	Annual
Priority	Low
Selection	Slip rating required for lifts, few materials provide this and are as hard
process	wearing. Using carpet allows flexibility to alter and change as fashions
	alter and change providing enhanced flexibility.
Reference	N/A

5.1.2 Tenant Amenity Areas

Location	Residential amenity (e.g. creche)
Description	Timber laminate / parquet flooring, or
	Carpet covering
	Provide for inset matwell
Lifecycle	Laminated / parquet timber flooring has an expected life expectancy
	of 25-35 years dependent on use
	10-15 year lifespan for carpet. Likely requirement to replace for
	modernisation within this period also
Required	Visual inspection. Sweep clean regularly ensuring to remove any dirt.
maintenance	Clean up spills immediately and use only recommended floor cleaners.
Year	Annual
Priority	Low
Selection	Materials chosen for aesthetics, durability and low maintenance.
process	
Reference	N/A

Location	All wet areas (e.g. WC's)
Description	Selected anti-slip ceramic floor tile.
Lifecycle	Lifespan expectation of 20-25 years in heavy wear areas, likely requirement to replace for modernisation within this period also.
Required	Visual inspection, intermittent replacement of chipped / loose tiles.
maintenance	
Year	Annual
Priority	Low
Selection	Slip rating required at entrance lobby, few materials provide this and
process	are as hard wearing.
Reference	N/A



5.2 Walls

5.2.1 Common Areas

Location	Apartment Blocks Entrance lobbies / Corridors
Description	Selected paint finish with primer to skimmed plasterboard.
Lifecycle	2-10 years for finishes; 40 years for plasterboard. Longer lifecycle achieved by regular inspection and maintenance regime to ensure the upkeep of materials.
Required	Regular maintenance required and replacement when damaged.
maintenance	
Year	Bi-annually
Priority	Low
Selection	Decorative and durable finish.
process	
Reference	N/A

Location	Lift cores / lobbies / corridors / stairs
Description	Selected paint finish with primer to skimmed plasterboard.
Lifecycle	2-10 years for finishes; 40 years for plasterboard. Longer lifecycle achieved by regular inspection and maintenance regime to ensure the upkeep of materials.
Required	Regular maintenance required and replacement when damaged.
maintenance	
Year	Bi-annually
Priority	Low
Selection	Decorative and durable finish.
process	
Reference	N/A

5.2.2 Tenant Amenity Areas

Location	Residential Amenity (e.g. creche)
Description	Selected paint finish with primer to skimmed plasterboard
Lifecycle	2-10 years for finishes; 40 years for plasterboard. Longer lifecycle achieved by regular inspection and maintenance regime to ensure the upkeep of materials.
Required	Regular maintenance required and replacement when damaged.
maintenance	
Year	Bi-annually
Priority	Low
Selection	Decorative and durable finish.
process	
Reference	N/A



Location	Wet areas (e.g. WC's)
Description	Selected ceramic wall tile to plasterboard (moisture board to wet areas).
Lifecycle	Typical life expectancy of 35-40 years, less in wet room areas to 20-25 years.
Required	Bi-annual inspection to review damage, local repairs as necessary,
maintenance	particular detailed inspection in wet room areas.
Year	Annually
Priority	Medium
Selection	Wet room application requires moisture board and tiling.
process	
Reference	N/A

5.3 Ceilings

Location	Common areas & tenant amenity areas
Description	Selected paint finish with primer to skimmed plasterboard ceiling on M/F
	frame. Acoustic ceiling to lift core and apartment lobbies. Moisture
	board to wet areas.
Lifecycle	2-10 years for finishes; 40 years for plasterboard. Longer lifecycle
	achieved by regular inspection and maintenance regime to ensure the
	upkeep of materials.
Required	Regular maintenance required and replacement when damaged.
maintenance	
Year	Bi-annually
Priority	Low
Selection	Decorative and durable finish
process	
Reference	N/A

Location	Tenant amenity wet areas
Description	Selected paint finish with primer to skimmed moisture board ceiling.
Lifecycle	2-10 years for finishes; 40 years for plasterboard. Longer lifecycle achieved by regular inspection and maintenance regime to ensure the upkeep of materials.
Required	Regular maintenance required and replacement when damaged.
maintenance	
Year	Bi-annually
Priority	Low
Selection	Decorative and durable finish.
process	
Reference	N/A



5.4 Internal Handrails & Balustrades

Location	Stairs & landings
Description	Mild steel painted balustrade and handrail.
Lifecycle	Over 40 years typical lifecycle. Longer lifecycle achieved by regular
	inspection and maintenance regime to ensure the upkeep of materials.
Required	Regular inspections of holding down bolts and joints
maintenance	
Year	Annually
Priority	High
Selection	Hard-wearing long-life materials against timber options
process	
Reference	N/A

5.5 Carpentry & Joinery

5.5.1 Internal Doors and Frames

Location	All buildings
Description	 Selected white primed and painted/varnished solid internal doors, or hardwood veneered internal doors All fire rated doors and joinery items to be manufactured in accordance with B.S. 476. Timber saddle boards. Brushed aluminium door ironmongery or similar
Lifecycle	30 years average expected lifespan. Longer lifecycle achieved by regular inspection and maintenance regime to ensure the upkeep of materials.
Required maintenance	General maintenance in relation to impact damage and general wear and tear
Year	Annual
Priority	Low, unless fire door High
Selection	Industry standard
process	
Reference	N/A

5.5.2 Skirtings & Architraves

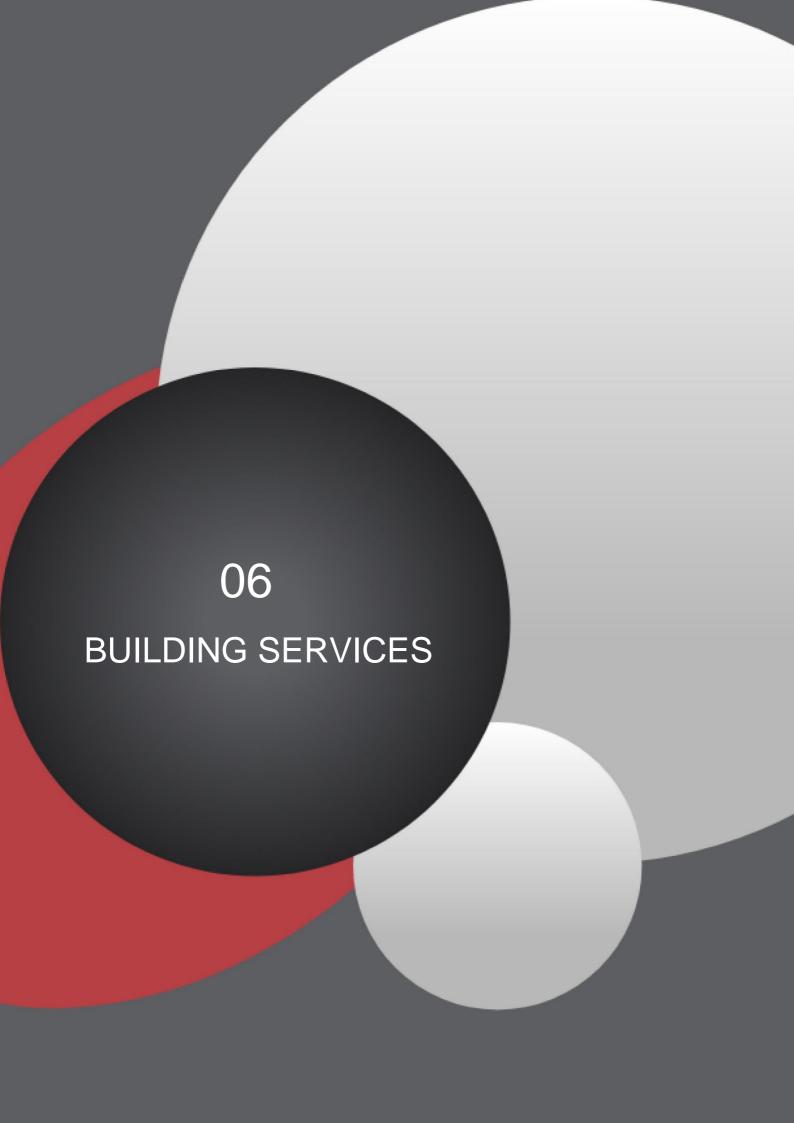
Location	All buildings
Description	Painted timber/MDF skirtings and architraves
Lifecycle	30 years average expected lifespan. Longer lifecycle achieved by regular inspection and maintenance regime to ensure the upkeep of materials.
Required	General maintenance in relation to impact damage and general wear
maintenance	and tear
Year	Annual
Priority	Low
Selection	Industry standard
process	
Reference	N/A



5.5.3 Window Boards

Location	All Buildings
Description	Painted timber/MDF window boards
Lifecycle	30 years average expected lifespan
Required	General maintenance in relation to impact damage and general wear
maintenance	and tear
Year	Annual
Priority	Low
Selection	Industry standard
process	
Reference	N/A





6.0 BUILDING SERVICES

6.1 Mechanical Systems

6.1.1 Mechanical Plant

Location	Residential
Description	Water Heating plant is proposed to consist of a Centralised Heating scheme consisting of Air Source Heat Pumps with Heat Interface Units in each Apartment. Further details to be provided by the M&E Consultant at detailed design stage.
Lifecycle	 Annual Maintenance / Inspection to Heating System Annual Maintenance of Air Source Heat Pumps Annual Maintenance / Inspection to Heating and Water Pumps. Annual Maintenance / Inspection to Heat Interface Units. Annual Maintenance / Inspection to Water Tanks. Annual Maintenance / Inspection to Water Booster - sets. Annual Maintenance / Inspection to DHS Tanks. Cost for replacement equipment to be updated on completion of design matrix of equipment at detailed design stage. Replacement of equipment at (End of Life) EOL to be determined at detailed design stage.
Required maintenance	Annual Service Inspections to be included as part of Development Planned Preventative Maintenance Programme
Year	Annually
Priority	Medium
Selection process	All equipment to be detailed as part of the detailed design section of the development. This equipment will be selected in conjunction with the design and management team to meet and exceed the Chartered Institution of Building Services Engineers of Ireland's (CIBSE) recommended lifecycles.
Reference	N/A

6.1.2 Soils and Wastes

Location	All Areas / Kitchens / Bathrooms etc
Description	Soils and Wastes Pipework – uPVC above basement and High Density Poly-Ethylene (HDPE) in basement.
Lifecycle	Annual inspections required for all pipework within landlord areas.
	Cost for replacement equipment to be updated on completion of
	design matrix of equipment at detailed design stage.
Required	Annual Service Inspections to be included as part of Development
maintenance	Planned Preventative Maintenance (PPM) Programme.
Year	Annually
Priority	Medium
Selection	All equipment to be detailed as part of the detailed design section of
process	the development. This equipment will be selected in conjunction with
	the design and management team to meet and exceed the Chartered
	Institution of Building Services Engineers of Ireland's (CIBSE)
	recommended lifecycles.
Reference	N/A



6.1.3 Water Services

Location	Apartments
Description	 Heat Interface Units The water services installation in the common basement, core areas and the individual heat interface units will be copper. Within the apartments, the water services installation will be completed using a Pre-Insulated Multi Layered Alu-Plex type system.
Lifecycle	 Annual Inspection of Heat Interface Units. Annual inspections required for all pipework within landlord areas. Cost for replacement equipment to be updated on completion of design matrix of equipment at detailed design stage.
Required	Annual Inspections, including legionella testing to be included as part
maintenance	of Development Planned Preventative Maintenance (PPM) Programme
Year	Annually
Priority	High
Selection	All equipment to be detailed as part of the detailed design section of the
process	development. This equipment will be selected in conjunction with the
	design and management team to meet and exceed the Chartered
	Institution of Building Services Engineers of Ireland's (CIBSE) recommended lifecycles.
Reference	N/A

6.1.4 Ventilation Services

Location	Apartments
Description	Centralised Air System
	Centralised heat recovery ventilation ducted to each apartment
	Supplementary natural ventilation via openable windows within the apartments.
Lifecycle	Annual inspection of centralised heat recovery system
	Annual inspection of extract fan / and grilles
	 Annual Inspection of operation of fan and boost / setback facility if provided on units.
	Cost for replacement equipment to be updated on completion of
	design matrix of equipment at detailed design stage.
Required	Annual Service Inspections to be included as part of Development
maintenance	Planned Preventative Maintenance (PPM) Programme
Year	Annually
Priority	Medium
Selection	All equipment to be detailed as part of the detailed design section of the
process	development. This equipment will be selected in conjunction with the
	design and management team to meet and exceed the Chartered
	Institution of Building Services Engineers of Ireland's (CIBSE)
	recommended lifecycles.
Reference	N/A



6.2 Electrical / Protective Services

6.2.1 Electrical Infrastructure

Location	Switch rooms / Risers
Description	Maintenance of Electrical Switchgear
Lifecycle	 Annual Inspection of Electrical Switchgear and switchboards. Thermographic imagining of switchgear 50% of Medium Voltage (MV) Switchgear Annually and Low Voltage (LV) switchgear every 3 years. Cost for replacement equipment to be updated on completion of design matrix of equipment at detailed design stage.
Required	Annual / Every three years to be included as part of Development
maintenance	Planned Preventative Maintenance (PPM) Programme
Year	Annually
Priority	High
Selection process	All equipment to meet and exceed Electricity Supply Board, (ESB) The National Standards Authority of Ireland's National Rules for Electrical Installations, (I.S. 10101:2020) Chartered Institution of Building Services Engineers of Ireland's, (CIBSE) recommendations and be code compliant in all cases.
Reference	N/A

6.2.2 Lighting Services internal

Location	All Areas – Internal
Description	Lighting – Light Emitting Diode (LED) throughout with Presence
	detection in circulation areas and locally controlled in apartments.
Lifecycle	Annual Inspection of All Luminaires
	Quarterly Inspection of Emergency Lighting.
	Cost for replacement equipment to be updated on completion of
	design matrix of equipment at detailed design stage.
Required	Annual / Quarterly Inspections certification as required per above
maintenance	remedial works.
Year	Annually / Quarterly
Priority	High
Selection	All equipment to meet requirements and be in accordance with the
process	current National Standards Authority of Ireland's National Rules for
	Emergency Lighting Installations (I.S. 3217:2013 + A1 2017), Part M
	and Disability Access Certificate (DAC) Requirements.
Reference	N/A

6.2.3 Lighting Services External

Location	All Areas – Internal				
Description	Lighting – All Light Emitting Diode (LED) with Vandal Resistant				
	Diffusers where exposed.				
Lifecycle	Annual Inspection of All Luminaires				
	Quarterly Inspection of Emergency Lighting				
	Cost for replacement equipment to be updated on completion of				
	design matrix of equipment at detailed design stage.				
Required	Annual / Quarterly Inspections certification as required as per the				
maintenance	Planned Preventative Maintenance (PPM) schedule.				



Year	Annually / Quarterly
Priority	High
Selection process	All equipment to meet requirements and be in accordance with the current National Standards Authority of Ireland's National Rules for Emergency Lighting Installations (I.S. 3217:2013 + A1 2017), Part M and DAC Requirements.
Reference	N/A

6.2.4 Protective Services – Fire Alarm

Location	All areas – Internal			
Description	Fire alarm			
Lifecycle	 Quarterly Inspection of panels and 25% testing of devices as per IS3218:2013 + A1 2019 requirements. Cost for replacement equipment to be updated on completion of design matrix of equipment at detailed design stage. 			
Required	Annual / Quarterly Inspections certification as required as per the			
maintenance	Planned Preventative Maintenance (PPM) schedule.			
Year	Annually / Quarterly			
Priority	High			
Selection	All equipment to meet requirements and be in accordance with the			
process	current National Standards Authority of Ireland's National Rules for Fire			
	Alarm Systems (I.S. 3218:2013 + A1 2019) and the Fire Certificate.			
Reference	N/A			

6.2.5 Protective Services – Fire Extinguishers

Location	All Areas – Internal
Description	Fire Extinguishers and Fire Blankets
Lifecycle	Annual Inspection
Required	Annual with Replacement of all extinguishers at year 10
maintenance	
Year	Annually
Priority	Cost for replacement equipment to be updated on completion of design
	matrix of equipment at detailed design stage.
Selection	All fire extinguishers must meet the requirements of I.S 291:2015
process	Selection, commissioning, installation, inspection and maintenance of
	portable fire extinguishers.
Reference	N/A

6.2.6 Protective Services – Apartment Sprinkler System (Where Applicable by Fire Cert)

Location	Apartments only.
Description	Apartment Sprinkler System
Lifecycle	Weekly / Annual Inspection
Required	Weekly Check of Sprinkler Pumps and plant and annual testing and
maintenance	certification of plant by specialist.
Year	All



Priority	Cost for replacement equipment to be updated on completion of design				
	matrix of equipment at detailed design stage.				
Selection	The Sprinkler System shall be installed in accordance with The National				
process	Standards Authority of Ireland's National Rules for Fixed Firefighting				
	Systems (EN 12845:2015)				
Reference	N/A				

6.2.7 Protective Services – Dry Risers

Location	Common Area Cores of apartments
Description	Dry Risers
Lifecycle	Weekly / Annual Inspection
Required	Visual Weekly Checks of Pipework and Landing Valves with Annual
maintenance	testing and certification by specialist.
Year	Annually
Priority	Cost for replacement equipment to be updated on completion of design
	matrix of equipment at detailed design stage.
Selection	The system shall be installed in accordance with BS 5041 & BS 9999
process	
Reference	N/A

6.2.8 Fire Fighting Lobby Ventilation (To Fire Consultants Design and Specification)

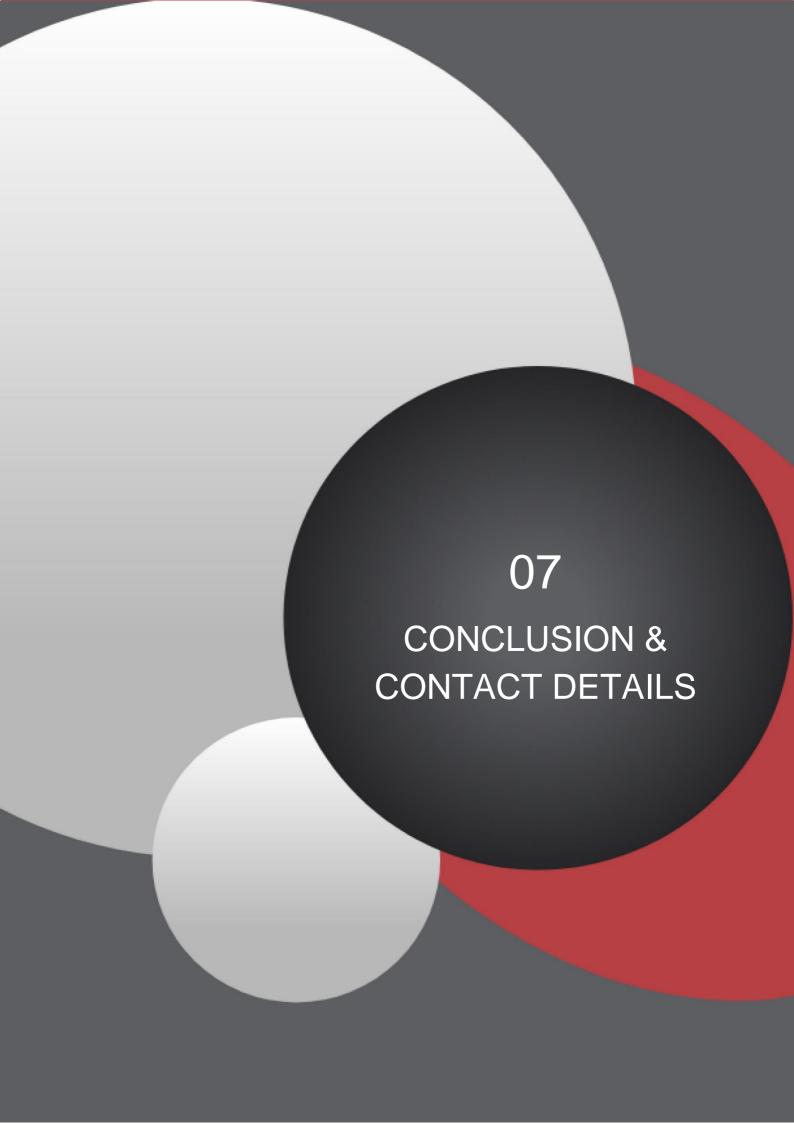
Location	Common Area Lobbies				
Description	Smoke Extract / Exhaust Systems				
Lifecycle	Regular Tests of the system				
	Annual inspection of Fans				
	Annual inspection of automatic doors and Automated Opening				
	Vents (AVO's)				
	All systems to be backed up by life safety systems.				
Required	Annual Service Inspections to be included as part of Development				
maintenance	Planned Preventative Maintenance Programme				
Year	Weekly / Annually				
Priority	Medium				
Selection	All equipment to be detailed as part of the detailed design section of the				
process	development. This equipment will be selected in conjunction with the				
	design and management team to meet and exceed the Chartered				
	Institution of Building Services Engineers of Ireland's (CIBSE)				
	recommended lifecycles.				
Reference	N/A				

6.2.9 Sustainable Services

Location	Apartment				
Description	Heat Pump				
Lifecycle	Annual Maintenance of Air Source Heat Pumps				
	Cost for replacement equipment to be updated on completion of				
	design matrix of equipment at detailed design stage.				
Required	Annual Service Inspections to be included as part of Development				
maintenance	Planned Preventative Maintenance (PPM) Programme				



Year	Annually				
Priority	Medium				
Selection	All equipment to be detailed as part of the detailed design section of the				
process	development. This equipment will be selected in conjunction with the				
	design and management team to meet and exceed the Chartered				
	Institution of Building Services Engineers of Ireland's (CIBSE)				
	recommended lifecycles.				
Reference	N/A				



7.0 CONCLUSION & CONTACT DETAILS

Based on the information provided, Aramark Property have considered the schemes proposals. From our experience to date of similar schemes we manage, we have set out an overview of how we believe the overarching management of the scheme can be successfully managed in best practice for the benefit of the owners of this scheme, the future occupiers, and the wider community.

Contact Details

Darren Davidson

Director

E: Davidson-darren@aramark.ie

M: +353 83 450 8794 D: +353 1 871 5494

W: www.aramarkproperty.ie

Aramark Key Service Lines



DOCUMENT CONTROL SHEET

Client:	SANDYFORD ENVIRONMENTAL CONSTRUCTION LIMITED
Project Title:	TACK SANDYFORD SHD
Document Title:	BUILDING LIFECYCLE REPORT

Rev.	Status	Author	Reviewed By	Issue Date
AP 01.	DRAFT	Conor Fahey	Dean Brassington	24/03/2022
AP 02.	FINAL	Conor Fahey	Dean Brassington	07/04/2022

